ZANEEN_®

LA STILLA MONOPOINT SUSPENSION

D141235-

base number Color Temperature Options

Finish Finish Options

1. To build a product code in our configurator select the specify button on the base model # product page

2. To build a manual product code on this datasheet choose from the options listed below in blue font and add the suffix to the base model #

GENERAL

Series: La Stilla
Subseries: La Stilla Monopoint
Brand: Cangini & Tucci
Division: Design
Mounting Type: Suspension
Mounting Location: Ceiling
Subcategory: Ambient
PHYSICAL
Shape: Cylinder
Diameter (mm): 260
Diameter (in): 10 1/4
Height (mm): 280
Height (in): 11
Max. Overall Height (mm): 2280
Max. Overall Height (in): 89 ¾
Light Distribution: Omnidirectional
Fixture Finish: AMB / GRN / PNK / RUB / SKB / SMK / TOB / TRA
Holder Finish: CHR / MBK / SGD / SBN
Fixture Material: Glass / Metal
Cable Details: 2.000mm / 78 3/4" - Black Rubber Cable
Upon Request: Pearl Gold finsh
ELECTRICAL
Input Wattage (W): 14
Total Output Wattage (W): 12
Dimming: Non-Dimming / Phase Dimming (120vac Only)
Driver Included: Yes
Driver Location: Integrated

Driver Type: Constant Current - 120Vac Driver Class: Class 2 Input Voltage (V): 120 Constant Current (MA): 350mA Upon Request: 0-10V Dimming

LED

Color Temperature (°K): 2700 / 3000

Nominal Lumen (lm): 1615
CRI: >95 CRI
Lamp Life (hrs): 50000

Lamp	Life	(hrs):	50

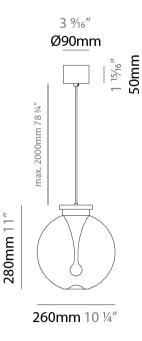
OPTICAL

RATINGS AND CERTIFICATIONS

Certified By: Certified for North American Standards	
IP rating: IP20	

PROJECT	
ТҮРЕ	
SPECIFIER	
QUANTITY	
DATE	





Available for International specifications by adding 'INT' at the end of the existing Model #. For assistance on 'custom' specifications, contact zteam@zaneen.com.

In a constant effort to supply the best product, we reserve the right to change specifications or materials without notice. The most recent specification sheets are found at zaneen.com

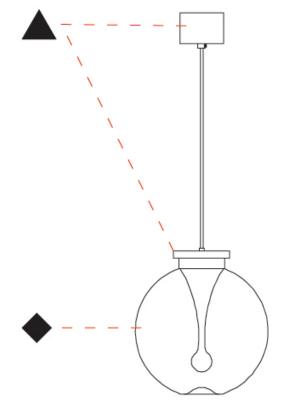
ZANEEN.

LA STILLA MONOPOINT SUSPENSION

D141235-

PROJECT

ТҮРЕ			
SPECIFIER			
QUANTITY			
DATE			



Zaneen Group Inc. © 2024, T 1800-388-3382, F 416-247-9319, www.zaneen.com

Available for International specifications by adding 'INT' at the end of the existing Model #. For assistance on 'custom' specifications, contact zteam@zaneen.com. In a constant effort to supply the best product, we reserve the right to change specifications or materials without notice. The most recent specification sheets are found at zaneen.com Page 2/6



ZANEEN.

LA STILLA SURFACE

D142014-

base number	Color	Finish	Finish
	Temperature	Options	Options

_

1. To build a product code in our configurator select the specify button on the base model # product page

2. To build a manual product code on this datasheet choose from the options listed below in blue font and add the suffix to the base model #

GENERAL

Brand: Cangini & Tucci Division: Design Mounting Type: Surface Mounting Location: Ceiling Subcategory: Flush Mount PHYSICAL Shape: Sphere Diameter (mm): 260 Diameter (in): 7 ⁷ / ₆ Height (mm): 300 Height (in): 8 ¹¹ / ₁₆ Light Distribution: Omnidirectional Diffuser: Glass - Opal Fixture Finish: AMB / GRN / PNK / RUB / SKB / SMK / TOB / TRA Holder Finish: CHR / MWH / MBK / BCR Fixture Material: Glass / Metal Upon Request: Finishes - Pearl Gold ELECTRICAL Lamp Type: LED Input Wattage (W): 14 Total Output Wattage (W): 12 Dimming: Non-Dimming / Phase Dimming (120vac Only) Driver Included: Yes Driver Location: Integrated Driver Type: Constant Current - 120Vac Driver Class: Class 2 Input Voltage (V): 120 Constant Current (MA): 350mA Upon Request: Remote: 0-10Vdc dimming / Non-dimming 120/277Vac LED Color Temperature (*K): 2700 / 3000
Mounting Type: SurfaceMounting Location: CeilingSubcategory: Flush MountPHYSICALShape: SphereDiameter (mm): 260Diameter (in): 7 7_6 Height (mm): 300Height (in): 8 $^{11}/_{16}$ Light Distribution: OmnidirectionalDiffuser: Glass - OpalFixture Finish: AMB / GRN / PNK / RUB / SKB / SMK / TOB / TRAHolder Finish: CHR / MWH / MBK / BCRFixture Material: Glass / MetalUpon Request: Finishes - Pearl GoldELECTRICALLamp Type: LEDInput Wattage (W): 14Total Output Wattage (W): 12Dimming: Non-Dimming / Phase Dimming (120vac Only)Driver Included: YesDriver Location: IntegratedDriver Type: Constant Current - 120VacDriver Class: Class 2Input Voltage (V): 120Constant Current (MA): 350mAUpon Request: Remote: 0-10Vdc dimming / Non-dimming 120/277VacLEDColor Temperature (°K): 2700 / 3000
Mounting Location: Ceiling Subcategory: Flush Mount PHYSICAL Shape: Sphere Diameter (mm): 260 Diameter (in): 7 7_6 Height (mm): 300 Height (in): 8 $^{11}/_{16}$ Light Distribution: Omnidirectional Diffuser: Glass - Opal Fixture Finish: AMB / GRN / PNK / RUB / SKB / SMK / TOB / TRA Holder Finish: CHR / MWH / MBK / BCR Fixture Material: Glass / Metal Upon Request: Finishes - Pearl Gold ELECTRICAL Lamp Type: LED Input Wattage (W): 14 Total Output Wattage (W): 12 Dimming: Non-Dimming / Phase Dimming (120vac Only) Driver Included: Yes Driver Location: Integrated Driver Type: Constant Current - 120Vac Driver Class: Class 2 Input Voltage (V): 120 Constant Current (MA): 350mA Upon Request: Remote: 0-10Vdc dimming / Non-dimming 120/277Vac LED Color Temperature (*K): 2700 / 3000
Subcategory: Flush Mount PHYSICAL Shape: Sphere Diameter (mm): 260 Diameter (in): 7 $\frac{7}{6}$ Height (mm): 300 Height (in): 8 $\frac{11}{76}$ Light Distribution: Omnidirectional Diffuser: Glass - Opal Fixture Finish: AMB / GRN / PNK / RUB / SKB / SMK / TOB / TRA Holder Finish: CHR / MWH / MBK / BCR Fixture Material: Glass / Metal Upon Request: Finishes - Pearl Gold ELECTRICAL Lamp Type: LED Input Wattage (W): 12 Dimming: Non-Dimming / Phase Dimming (120vac Only) Driver Included: Yes Driver Location: Integrated Driver Type: Constant Current - 120Vac Driver Class: Class 2 Input Voltage (V): 120 Constant Current (MA): 350mA Upon Request: Remote: 0-10Vdc dimming / Non-dimming 120/277Vac LED Color Temperature (*K): 2700 / 3000
PHYSICAL Shape: Sphere Diameter (mm): 260 Diameter (in): 7 $\frac{7}{s}$ Height (mm): 300 Height (in): 8 $\frac{11}{46}$ Light Distribution: Omnidirectional Diffuser: Glass - Opal Fixture Finish: AMB / GRN / PNK / RUB / SKB / SMK / TOB / TRA Holder Finish: CHR / MWH / MBK / BCR Fixture Material: Glass / Metal Upon Request: Finishes - Pearl Gold ELECTRICAL Lamp Type: LED Input Wattage (W): 14 Total Output Wattage (W): 12 Dimming: Non-Dimming / Phase Dimming (120vac Only) Driver Included: Yes Driver Location: Integrated Driver Type: Constant Current - 120Vac Driver Class: Class 2 Input Voltage (V): 120 Constant Current (MA): 350mA Upon Request: Remote: 0-10Vdc dimming / Non-dimming 120/277Vac LED Color Temperature (*K): 2700 / 3000
Shape: Sphere Diameter (mm): 260 Diameter (in): 7 $\frac{7}{8}$ Height (mm): 300 Height (in): 8 $\frac{11}{16}$ Light Distribution: Omnidirectional Diffuser: Glass - Opal Fixture Finish: AMB / GRN / PNK / RUB / SKB / SMK / TOB / TRA Holder Finish: CHR / MWH / MBK / BCR Fixture Material: Glass / Metal Upon Request: Finishes - Pearl Gold ELECTRICAL Lamp Type: LED Input Wattage (W): 14 Total Output Wattage (W): 12 Dimming: Non-Dimming / Phase Dimming (120vac Only) Driver Included: Yes Driver Location: Integrated Driver Type: Constant Current - 120Vac Driver Class: Class 2 Input Voltage (V): 120 Constant Current (MA): 350mA Upon Request: Remote: 0-10Vdc dimming / Non-dimming 120/277Vac LED Color Temperature (°K): 2700 / 3000
Diameter (mm): 260 Diameter (in): 7 $\frac{7}{8}$ Height (mm): 300 Height (in): 8 $\frac{11}{16}$ Light Distribution: Omnidirectional Diffuser: Glass - Opal Fixture Finish: AMB / GRN / PNK / RUB / SKB / SMK / TOB / TRA Holder Finish: CHR / MWH / MBK / BCR Fixture Material: Glass / Metal Upon Request: Finishes - Pearl Gold ELECTRICAL Lamp Type: LED Input Wattage (W): 14 Total Output Wattage (W): 12 Dimming: Non-Dimming / Phase Dimming (120vac Only) Driver Included: Yes Driver Location: Integrated Driver Type: Constant Current - 120Vac Driver Class: Class 2 Input Voltage (V): 120 Constant Current (MA): 350mA Upon Request: Remote: 0-10Vdc dimming / Non-dimming 120/277Vac LED Color Temperature (°K): 2700 / 3000
Diameter (in): 7 ⁷ / ₈ Height (mm): 300 Height (in): 8 ¹¹ / ₁₆ Light Distribution: Omnidirectional Diffuser: Glass - Opal Fixture Finish: AMB / GRN / PNK / RUB / SKB / SMK / TOB / TRA Holder Finish: CHR / MWH / MBK / BCR Fixture Material: Glass / Metal Upon Request: Finishes - Pearl Gold ELECTRICAL Lamp Type: LED Input Wattage (W): 14 Total Output Wattage (W): 12 Dimming: Non-Dimming / Phase Dimming (120vac Only) Driver Included: Yes Driver Location: Integrated Driver Class: Class 2 Input Voltage (V): 120 Constant Current (MA): 350mA Upon Request: Remote: 0-10Vdc dimming / Non-dimming 120/277Vac LED Color Temperature (°K): 2700 / 3000
Height (mm): 300 Height (in): 8 ¹¹ / ₁₆ Light Distribution: Omnidirectional Diffuser: Glass - Opal Fixture Finish: AMB / GRN / PNK / RUB / SKB / SMK / TOB / TRA Holder Finish: CHR / MWH / MBK / BCR Fixture Material: Glass / Metal Upon Request: Finishes - Pearl Gold ELECTRICAL Lamp Type: LED Input Wattage (W): 14 Total Output Wattage (W): 12 Dimming: Non-Dimming / Phase Dimming (120vac Only) Driver Included: Yes Driver Location: Integrated Driver Type: Constant Current - 120Vac Driver Class: Class 2 Input Voltage (V): 120 Constant Current (MA): 350mA Upon Request: Remote: 0-10Vdc dimming / Non-dimming 120/277Vac LED Color Temperature (°K): 2700 / 3000
Height (in): 8 ¹¹ / ₁₆ Light Distribution: Omnidirectional Diffuser: Glass - Opal Fixture Finish: AMB / GRN / PNK / RUB / SKB / SMK / TOB / TRA Holder Finish: CHR / MWH / MBK / BCR Fixture Material: Glass / Metal Upon Request: Finishes - Pearl Gold ELECTRICAL Lamp Type: LED Input Wattage (W): 14 Total Output Wattage (W): 12 Dimming: Non-Dimming / Phase Dimming (120vac Only) Driver Included: Yes Driver Location: Integrated Driver Type: Constant Current - 120Vac Driver Class: Class 2 Input Voltage (V): 120 Constant Current (MA): 350mA Upon Request: Remote: 0-10Vdc dimming / Non-dimming 120/277Vac LED Color Temperature (°K): 2700 / 3000
Light Distribution: Omnidirectional Diffuser: Glass - Opal Fixture Finish: AMB / GRN / PNK / RUB / SKB / SMK / TOB / TRA Holder Finish: CHR / MWH / MBK / BCR Fixture Material: Glass / Metal Upon Request: Finishes - Pearl Gold ELECTRICAL Lamp Type: LED Input Wattage (W): 14 Total Output Wattage (W): 12 Dimming: Non-Dimming / Phase Dimming (120vac Only) Driver Included: Yes Driver Location: Integrated Driver Type: Constant Current - 120Vac Driver Class: Class 2 Input Voltage (V): 120 Constant Current (MA): 350mA Upon Request: Remote: 0-10Vdc dimming / Non-dimming 120/277Vac LED Color Temperature (°K): 2700 / 3000
Diffuser: Glass - Opal Fixture Finish: AMB / GRN / PNK / RUB / SKB / SMK / TOB / TRA Holder Finish: CHR / MWH / MBK / BCR Fixture Material: Glass / Metal Upon Request: Finishes - Pearl Gold ELECTRICAL Lamp Type: LED Input Wattage (W): 14 Total Output Wattage (W): 12 Dimming: Non-Dimming / Phase Dimming (120vac Only) Driver Included: Yes Driver Location: Integrated Driver Type: Constant Current - 120Vac Driver Type: Constant Current - 120Vac Driver Class: Class 2 Input Voltage (V): 120 Constant Current (MA): 350mA Upon Request: Remote: 0-10Vdc dimming / Non-dimming 120/277Vac LED Color Temperature (°K): 2700 / 3000
Fixture Finish: AMB / GRN / PNK / RUB / SKB / SMK / TOB / TRAHolder Finish: CHR / MWH / MBK / BCRFixture Material: Glass / MetalUpon Request: Finishes - Pearl GoldELECTRICALLamp Type: LEDInput Wattage (W): 14Total Output Wattage (W): 12Dimming: Non-Dimming / Phase Dimming (120vac Only)Driver Included: YesDriver Location: IntegratedDriver Type: Constant Current - 120VacDriver Class: Class 2Input Voltage (V): 120Constant Current (MA): 350mAUpon Request: Remote: 0-10Vdc dimming / Non-dimming 120/277VacLEDColor Temperature (°K): 2700 / 3000
Holder Finish: CHR / MWH / MBK / BCR Fixture Material: Glass / Metal Upon Request: Finishes - Pearl Gold ELECTRICAL Lamp Type: LED Input Wattage (W): 14 Total Output Wattage (W): 12 Dimming: Non-Dimming / Phase Dimming (120vac Only) Driver Included: Yes Driver Location: Integrated Driver Class: Class 2 Input Voltage (V): 120 Constant Current (MA): 350mA Upon Request: Remote: 0-10Vdc dimming / Non-dimming 120/277Vac LED Color Temperature (°K): 2700 / 3000
Fixture Material: Glass / Metal Upon Request: Finishes - Pearl Gold ELECTRICAL Lamp Type: LED Input Wattage (W): 14 Total Output Wattage (W): 12 Dimming: Non-Dimming / Phase Dimming (120vac Only) Driver Included: Yes Driver Location: Integrated Driver Type: Constant Current - 120Vac Driver Type: Constant Current - 120Vac Driver Class: Class 2 Input Voltage (V): 120 Constant Current (MA): 350mA Upon Request: Remote: 0-10Vdc dimming / Non-dimming 120/277Vac LED Color Temperature (°K): 2700 / 3000
Upon Request: Finishes - Pearl Gold ELECTRICAL Lamp Type: LED Input Wattage (W): 14 Total Output Wattage (W): 12 Dimming: Non-Dimming / Phase Dimming (120vac Only) Driver Included: Yes Driver Location: Integrated Driver Type: Constant Current - 120Vac Driver Class: Class 2 Input Voltage (V): 120 Constant Current (MA): 350mA Upon Request: Remote: 0-10Vdc dimming / Non-dimming 120/277Vac LED Color Temperature (°K): 2700 / 3000
ELECTRICAL Lamp Type: LED Input Wattage (W): 14 Total Output Wattage (W): 12 Dimming: Non-Dimming / Phase Dimming (120vac Only) Driver Included: Yes Driver Location: Integrated Driver Type: Constant Current - 120Vac Driver Class: Class 2 Input Voltage (V): 120 Constant Current (MA): 350mA Upon Request: Remote: 0-10Vdc dimming / Non-dimming 120/277Vac LED Color Temperature (°K): 2700 / 3000
Lamp Type: LED Input Wattage (W): 14 Total Output Wattage (W): 12 Dimming: Non-Dimming / Phase Dimming (120vac Only) Driver Included: Yes Driver Location: Integrated Driver Type: Constant Current - 120Vac Driver Class: Class 2 Input Voltage (V): 120 Constant Current (MA): 350mA Upon Request: Remote: 0-10Vdc dimming / Non-dimming 120/277Vac LED Color Temperature (°K): 2700 / 3000
Input Wattage (W): 14 Total Output Wattage (W): 12 Dimming: Non-Dimming / Phase Dimming (120vac Only) Driver Included: Yes Driver Location: Integrated Driver Type: Constant Current - 120Vac Driver Class: Class 2 Input Voltage (V): 120 Constant Current (MA): 350mA Upon Request: Remote: 0-10Vdc dimming / Non-dimming 120/277Vac LED Color Temperature (°K): 2700 / 3000
Total Output Wattage (W): 12 Dimming: Non-Dimming / Phase Dimming (120vac Only) Driver Included: Yes Driver Location: Integrated Driver Type: Constant Current - 120Vac Driver Class: Class 2 Input Voltage (V): 120 Constant Current (MA): 350mA Upon Request: Remote: 0-10Vdc dimming / Non-dimming 120/277Vac LED Color Temperature (°K): 2700 / 3000
Dimming: Non-Dimming / Phase Dimming (120vac Only) Driver Included: Yes Driver Location: Integrated Driver Type: Constant Current - 120Vac Driver Class: Class 2 Input Voltage (V): 120 Constant Current (MA): 350mA Upon Request: Remote: 0-10Vdc dimming / Non-dimming 120/277Vac LED Color Temperature (°K): 2700 / 3000
Driver Included: Yes Driver Location: Integrated Driver Type: Constant Current - 120Vac Driver Class: Class 2 Input Voltage (V): 120 Constant Current (MA): 350mA Upon Request: Remote: 0-10Vdc dimming / Non-dimming 120/277Vac LED Color Temperature (°K): 2700 / 3000
Driver Location: Integrated Driver Type: Constant Current - 120Vac Driver Class: Class 2 Input Voltage (V): 120 Constant Current (MA): 350mA Upon Request: Remote: 0-10Vdc dimming / Non-dimming 120/277Vac LED Color Temperature (°K): 2700 / 3000
Driver Type: Constant Current - 120Vac Driver Class: Class 2 Input Voltage (V): 120 Constant Current (MA): 350mA Upon Request: Remote: 0-10Vdc dimming / Non-dimming 120/277Vac LED Color Temperature (°K): 2700 / 3000
Driver Class: Class 2 Input Voltage (V): 120 Constant Current (MA): 350mA Upon Request: Remote: 0-10Vdc dimming / Non-dimming 120/277Vac LED Color Temperature (°K): 2700 / 3000
Input Voltage (V): 120 Constant Current (MA): 350mA Upon Request: Remote: 0-10Vdc dimming / Non-dimming 120/277Vac LED Color Temperature (°K): 2700 / 3000
Constant Current (MA): 350mA Upon Request: Remote: 0-10Vdc dimming / Non-dimming 120/277Vac LED Color Temperature (°K): 2700 / 3000
Upon Request: Remote: 0-10Vdc dimming / Non-dimming 120/277Vac LED Color Temperature (°K): 2700 / 3000
LED Color Temperature (°K): 2700 / 3000
Color Temperature (°K): 2700 / 3000
Nominal Lumen (lm): 1615
CRI: >95 CRI
Lamp Life (hrs): 50000

OPTICAL

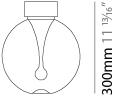
RATINGS AND CERTIFICATIONS

Certified By: Certified for North American Standards
IP rating: IP20

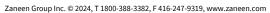
DATE			
QUANTITY			
SPECIFIER			
TYPE			
PROJECT			







260mm 10 1/4"



Available for International specifications by adding 'INT' at the end of the existing Model #. For assistance on 'custom' specifications, contact zteam@zaneen.com.

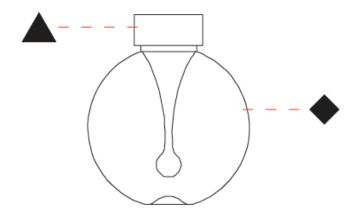


LA STILLA SURFACE

D142014-

PROJECT

PROJECT			
ТҮРЕ			
SPECIFIER			
QUANTITY			
DATE			



Zaneen Group Inc. © 2024, T 1800-388-3382, F 416-247-9319, www.zaneen.com

Available for International specifications by adding 'INT' at the end of the existing Model #. For assistance on 'custom' specifications, contact zteam@zaneen.com. In a constant effort to supply the best product, we reserve the right to change specifications or materials without notice. The most recent specification sheets are found at zaneen.com



LA STILLA

PROJECT			
TYPE	-		
SPECIFIER			
QUANTITY			
DATE	-		

Fixture Finish









Matte White - MWH



Brushed Chrome - BCR



Digital: Not all screens are calibrated the same, and therefore, colors will appear differently between screens. Physical: When texture is involved, there will be variations in color, character and tone within a product series and between product families.



Available for International specifications by adding 'INT' at the end of the existing Model #. For assistance on 'custom' specifications, contact zteam@zaneen.com. In a constant effort to supply the best product, we reserve the right to change specifications or materials without notice. The most recent specification sheets are found at zaneen.com

June 24, 2024, 8:59 am

Page 5/6

ZANEEN.

LA STILLA

PROJECT

TYPE

SPECIFIER QUANTITY

DATE

LEGEND

		_			
↓	floor-mounted	¥	pivotable	\circledast	special LED (upon request) RGB, RGBW, tunable, gold+, meat+, art+, fashion+
$\overline{}$	wall and ceiling: recessed and surface mounted	C	rotating	0	warm dim / natural dimming LED
\uparrow	ceiling-mounted and wall-mounted	Œ	illuminate tilted	Ø	rechargeable battery powered
\rightarrow	wall-mounted	T	color of suspension cable	1111 1100	fixture with natural vivid LED (upon request)
Y	omni-directional light distribution	÷	length of suspension cable	CRI	color rendering index
À	direct light distribution	Δ	reflector degree selection	ĸ	color temperature
X	direct/indirect light distribution	s s	super spot	LM	lumen (luminous flux)
Y	indirect light distribution	*	lens		efficacy (lumens per watt)
	asymmetric light distribution	\otimes	lens pack	UGR	Unified Glare Rating (UGR) range from 5-40
\mathbf{X}	aura light distribution	0	shine ring	318	marine grade (AISI 316 stainless steel)
R	round wall or ceiling cut-out	\odot	integrated shine ring with diffuser	٢	walk on
5	square wall or ceiling cut-out	Ū.	free individual colors 01-29		drive on
d d	the supplied jig specifies the cutout dimensions	Ċ	individual colors: 00 (free of charge), 01-25 (extra charge)	O SC	Dark Sky Compliance
(++)	minimum distance (meters) lamp - object	۲	luminaire part to be colored (F1)	Ġ	Americans with Disabilities Act (less than 4" off the wall located between 27"-84" from floor)
£	recessed depth		luminaire part to be colored (F2)		lamp protected against explosion
[↓	ceiling thickness in mm		luminaire part to be colored (F3)		blown glass using traditional methods by master glass blower
	ceiling thickness selection		luminaire part to be colored (F4)	(ه)	acoustic material
	dimmable DP (phase), DV (0-10V), DD (dali), DS (step-dim)		luminaire part to be colored (F5)		protection class I, protection insulation
~	included or excluded LED driver/transformer/ control gear		color of 3-circuit adaptor		protection class II, protection insulation
Y	separately switchable	\odot	indirect diffuser		ETL Certified to UL and CSA Standards
シ リ	sensor	D	direct diffuser	c (U) us	UL Certified to UL and CSA Standards
()	remote control	$\boldsymbol{\Theta}$	ball-proof (upon request)	S .	CSA Certified to UL and CSA Standards
2	available upon request	U	accessory	2	Certified for North American Standards

IP RATING

IP20	protected against ingress of solid bodies greater than 12.5mm (finger)
IP33	protected against ingress of solid bodies greater than 2.5mm protected against sprays of water up to 60 degrees from the vertical (rain)
IP40	protected against ingress of solid bodies greater than 1mm (wire) no protection against the ingress of moisture
IP43	protected against ingress of solid bodies greater than 1mm (wire) protected against sprays of water up to 60 degrees from the vertical (rain)
IP44	protected against ingress of solid bodies greater than 1mm (wire) protected against water splashed from all directions
1954	protected against limited ingress of dust (wet rooms/covered outdoor areas) protected against water splashed from all directions
1965	protected against ingress of dust protected against jets of water
1966	protected against ingress of dust protected against powerful jets of water or heavy seas
IP67	protected against ingress of dust protected against immersion of water between 15cm - 1m for 30 minutes
IP68	protected against ingress of dust protected against immersion of water under pressure for long periods

IK RATING

КОТ	protected against 0.14 joules impact (equivalent to 0.25kg mass dropped from 56mm above the surface)
IK02	protected against 0.2 joules impact (equivalent to 0.25kg mass dropped from 80mm above the surface)
КОЗ	protected against 0.35 joules impact (equivalent to 0.25kg mass dropped from 140mm above the surface)
КО4	protected against 0.5 joules impact (equivalent to 0.25kg mass dropped from 200mm above the surface)
КО5	protected against 0.7 joules impact (equivalent to 0.25kg mass dropped from 280mm above the surface)
KOS	protected against 1 joules impact (equivalent to 0.25kg mass dropped from 400mm above the surface)
КОТ	protected against 2 joules impact (equivalent to 0.5kg mass dropped from 400mm above the surface)
КОВ	protected against 5 joules impact (equivalent to 1.7kg mass dropped from 300mm above the surface)
КО9	protected against 10 joules impact (equivalent to 5.0kg mass dropped from 200mm above the surface)
IK10	protected against 20 joules impact (equivalent to 5.0kg mass dropped from 400mm above the surface)